


Q-Panel Systems




Our **Q**-Panels easily integrate with **RETRACTA**-BELT[®] posts to create a rigid, secure system which can function as a barrier and branding display.

Use as a structural barricade for:

- Creating an attractive, orderly queuing system.
- Privacy & screening areas.
- Securely restricting access to unauthorized areas.

Use as a prominent display for:

- Co-op advertising.
- Logos and branding.
- Signage and wayfinding.



Heavy Duty **Q**-PANEL[®] Rigid Systems



Heavy duty, versatile rigid barrier systems for your unique queuing needs.

These versatile panels can also be used to create tall barriers between queue lanes, outdoor seating areas, privacy rooms, or rigid queue barriers. Optional custom printed inserts can emphasize your message or branding.

Heavy gauge aluminum frame and premium construction withstand the toughest wear and tear.

Custom sizes, insert materials, and signage printing are also available.

Q-PANELs can be easily integrated with existing single or dual line **RETRACTA**-BELT[®] posts, allowing them to be purchased as an add-on, or can be sold as a complete system with posts.

MODELS	PNL4826 48" x 26" 45.5" x PNL4834 48" x 34" 45.5" x PNL7226 72" x 26" 69.5" x PNL7234 72" x 34" 69.5" x PNL9226 92" x 26" 89.5" x PNL9234 92" x 34" 89.5" x	Viewable Area x 23.5" 44" x 22" x 31.5" 44" x 30" x 23.5" 68" x 22" x 31.5" 68" x 22" x 31.5" 68" x 30" x 23.5" 88" x 22" x 31.5" 88" x 30" x 63.5" 44" x 62"	Post Center to Center 50.875" 50.875" 74.875" 74.875" 94.875" 94.875" 94.875" 50.875"		Create rooms or privacy partitions with our 6' Tall Panel Systems.		
FINISHES	Black Anodized (BA) Satin Aluminum (SA)		SPECS				
INSERT MATERIALS	1/4" Black Sintra – Model BS 1/4" White Sintra – Model WS 1/4" Clear Acrylic – Model CA 1/4" Frosted Acrylic – Model FA 1/4" Grey Tinted Acrylic – Model 1/8" Clear Acrylic 2PC – Model C 1/8" Clear Acrylic & 1/8" Black Si 1/4" Clear, Grey or Bronze Tinted	A2 ntra – Model CABS	Post 5.2, $\square \rightarrow \square$ ← $10^{40^{\circ}}$ or 72, $\square 2_{\circ}$ Lame Lace $10^{-10^{\circ}}$ frame Heights.				
OPTIONS & UPGRADES	 Custom sizes are available. Bungees allows use with single when using panels outdoors). 66"h Q-PANEL requires 6'Tall Poil Additional insert materials and EZ Off End Blocks are required REMOVABLE, MAGNETIC, or FI 	ost with Clips & Cap. thicknesses available. for MINI -SOCKET,		Frame Widths: 48", 72" or 92"			

*Single or dual line accompanying posts are sold separately. Factory-installed panel attachment is determined by post type and use.

ECO Series **Q**-PANEL[®] Rigid Systems

Environmentally-friendly post and panel barrier systems.

Post and panel barriers create an attractive, rigid queuing system which provides opportunities to generate co-op advertising revenue or display your own message. What makes the ECO Series unique is that we've reduced its overall environmental impact, while creating a high quality, sturdy barrier system you can rely on.

Lighter aluminum frame – yet sturdy enough to hold up to day to day use.

Custom sizes, insert materials, and signage printing are also available.



Displayed graphics can be easily interchanged thanks to the optional 'hidden,' hinged-top opening on top of the ECO Series **Q**-PANEL. An optional lock upgrade for the top is also available to prevent tampering.

MODELS	PNLE5032 50" x 32" 48" x PNLE5038 50" x 38" 48" x		Insert 48" x 30"	Viewable Area 47.5" x 29.5"	Center to Center with 280 Post 51.875"	Center to Center with 300 Post 52.25"	
			48" x 36" 48" x 48"	47.5" x 35.5" 47.5" x 47.5"	51.875" 51.875"	52.25" 52.25"	
	PNLE5062	50" x 62"	48" x 60"	47.5" x 59.5"	51.875"	52.25"	
	PNLE6232 PNLE6250	62" x 32" 62" x 50"	60" x 30" 60" x 48"	59.5" x 29.5" 59.5" x 47.5"	63.875" 63.875"	64.25" 64.25"	
	PNLE7432 PNLE7450	74" x 32" 74" x 50"	72" x 30" 72" x 48"	71.5" x 29.5" 71.5" x 47.5"	75.875" 75.875"	76.25" 76.25"	
FINISHES	Black Anodized (BA) Matte Silver Anodized (MA)			SPECS			
INSERT MATERIALS	1/4" Grey Tintec 1/8" Clear Acryl 1/8" Clear Acryl	a – Model WS	a – Model CABS	Post 2.5"Ø-	*	 Frame Heights: 32″, 38″, 50 or 62″	
OPTIONS & UPGRADES	 Custom sizes are available. Bungees allows use with single line posts (required when using panels outdoors). Optional locking hinged top to prevent tampering with insert. Additional insert materials and thicknesses available. Universal End Blocks are required for MINI-SOCKET, REMOVABLE, MAGNETIC, or FIXED posts. 						
				← Frame Widths 50", 62" or 74			

*Single or dual line accompanying posts are sold separately. Factory-installed panel attachment is determined by post type and use.



Options

ECO Series and Heavy Duty Q-PANEL® Attachment Options

Q-PANEL systems can work with either portable sloped bases, or, for a more permanent solution, you can choose from MINI-SOCKET[®], MAGNETIC, FIXED, or REMOVABLE post mounted options. We have panel attachment options to accommodate different post configurations.

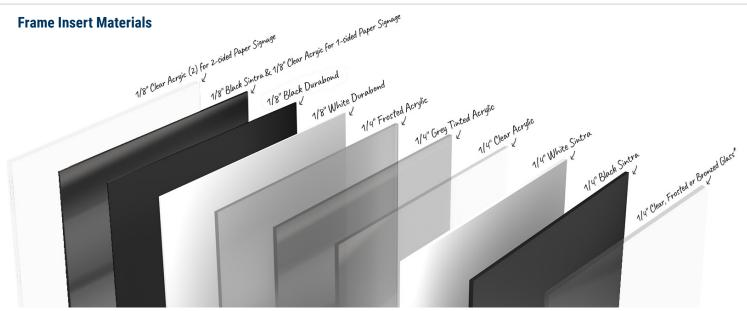


Stock Frame Finishes



Custom finishes available. Not all finishes are available on all models. Posts, sold separately, come with a matching finish.

Outdoor-ready for exterior use.



Choose a plain, clear or opaque **Q**-PANEL® insert, or print custom messages on any of these standard materials.

- Sintra is a closed-cell PVC board that is a light-weight rigid material.
- Durabond is an opaque material with a plastic core encapsulated by metal. It is more substantial than sintra.
- Acrylic (plexiglas, lucite) has a high-impact strength and is available in a variety of colors and finishes including clear, frosted, or tinted.
- Glass Tempered glass available in clear, frosted, and bronzed.
- Custom insert materials and thicknesses are also available, including glass, metals, and other sintra colors.

Due to printing limitations, colors shown may not represent actual product colors. Please call for samples if required.