


RETRACTA-BELT® 65' Belt Wall Mount

Featured Product: Model WM6500



The longest and most rugged RETRACTA-BELT® ever!



unit detaches with simple tools so you can use one head on multiple wall plates.

Mounting rod: allows integrated mounting into existing equipment.

Belt End Options

Loop (standard)

Simple yet durable. Requires Model # RE6500 receiving end (sold separately).



S-Hook

Universal S-Hook belt end works without a receiving end. It can wrap around or hook into any suitable object.



Universal

Polycarbonate belt end with lock. Requires Model # RE receiving end (sold separately).



Additional Features

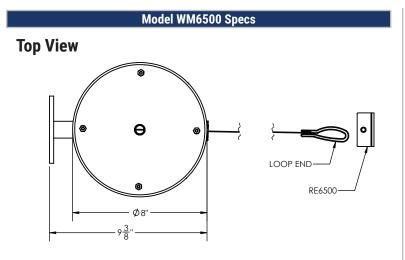
- ▶ 10 year warranty.
- Unlike competitor's products, replacement components are available for on-site repair which eliminates the costly expense of shipping it back to the manufacturer.

Typical Applications

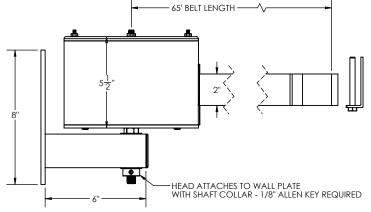
- Guiding passengers on the tarmac.
- ▶ Bus & cruise ship loading.
- Construction sites.
- Closing parking lots.
- Warehouse maintenance and other long span requirements.



Finishes & Belt Options



Side View



Overall Weight: 15 lbs. (With Wall Plate: 17 lbs.)

Receiving End and Mounting Plate

